




I can make a Pattern.

- Students cut and paste to make AB, ABC, AAB & AABB patterns.
- The pages can be used separately or stapled together with the cover to make a booklet.
- To make a booklet copy one cover page for every 2 students. Cut in half and staple to top of worksheets. Once students complete all the pages (& cut off the lower pattern pieces) the cover will fit properly over the completed pages.



Clearly Primary • ©Jill Bell 2013 (updated 2018)

Date:____

I Can make a Pattern




















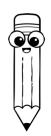
U /2
25
0
•

Name:_____


Date:_____

I Can make a Pattern













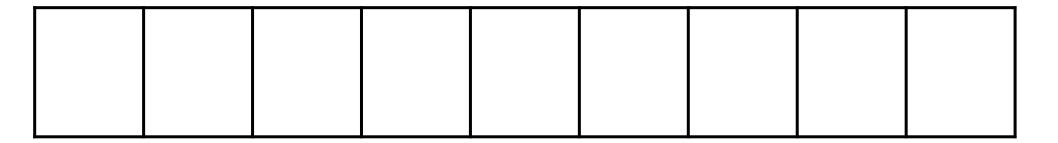







Date:____

I can make an AB pattern.

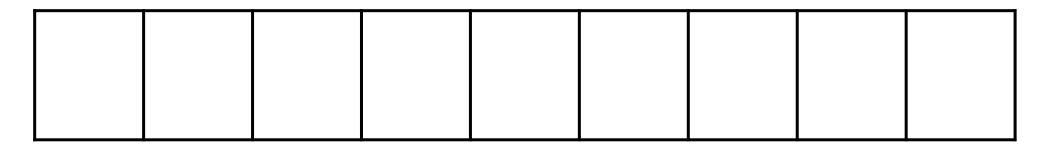







Date:____

I can make an ABC pattern.









Date:____

I can make an AAB pattern.

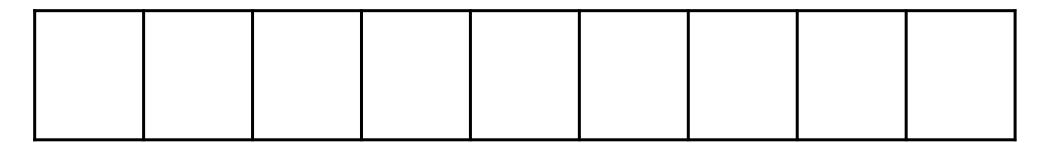







Date:____


I can make an AABB pattern.







Want more Patterning activities?



click here

100+

Credits

The following artists created the amazing clipart and fonts used in this product.

